DAILY COTTON REPORT

3 Mar 2025

- COTTON
- COCUDAKL
- KAPAS
- COTWASOIL

Kedia Stock & Commodities Research Pvt. Ltd.



Research Advisory | White Labelling | Digital Marketing

DAILY COTTON UPDATE

3 Mar 2025

KEDIA ADVISORY

Cotton Complex


Commodity	Expiry	Open	High	Low	Close	% Change
COTTONCANDY	31-Mar-25	51400.00	53200.00	51400.00	53130.00	-0.71
COCUDAKL	20-Mar-25	2,636.00	2,650.00	2,630.00	2,644.00	0.15
COCUDAKL	17-Apr-25	2,670.00	2,679.00	2,660.00	2,673.00	0.11
		·		•		
KAPAS	30-Apr-25	1,451.00	1,457.00	1,451.00	1,453.50	-0.45
COTWASOIL	20-Mar-25	0.00	0.00	0.00	1,303.80	0.19

International Rates

Commodity	Price	Open	High	Low	% Chg
US COTTON	65.25	66.60	66.66	65.18	-2.07
ZCE COTTON	13575.00	13685.00	13695.00	13425.00	0.00
ZCE COTTON YARN	19830.00	20065.00	20065.00	19690.00	0.00

Cottoncandy prices declined by 0.71% to settle at ₹53,130 due to increased supply and limited mill buying. Mills remain well-stocked, reducing immediate purchasing requirements. The rise in Brazil's 2024-25 cotton production, projected at 3.7616 million tons (1.6% higher), along with a 4.8% expansion in planting area, indicates strong supply potential in the global market. Additionally, the Cotton Corporation of India (CCI) is expected to procure over 100 lakh bales at the Minimum Support Price (MSP) during the current cotton year, providing some price stability. The Cotton Association of India (CAI) estimates a decline in India's cotton output for the 2024-25 season to 301.75 lakh bales, down from 327.45 lakh bales in 2023-24, mainly due to lower yields in Gujarat, Punjab, and Haryana. However, the overall cotton guality remains high. As of January 2025, total cotton supply is estimated at 234.26 lakh bales, including fresh pressings of 188.07 lakh bales, imports of 16 lakh bales, and opening stocks of 30.19 lakh bales. Domestic consumption is projected at 315 lakh bales, while exports are expected to decline to 17 lakh bales from 28.36 lakh bales in the previous season. In the U.S., domestic mill use has been reduced by 100,000 bales, increasing ending stocks to a 39% stock-to-use ratio. Technically, the market is under long liquidation, with open interest remaining unchanged at 253 contracts while prices dropped by ₹380. Cottoncandy has support at ₹51,960, with a further test at ₹50,780 possible, while resistance is seen at ₹53,760, with a break above leading to ₹54,380.

Disclaimer: https://tinyurl.com/KediaDisclaimer



in @kediaadvisory





Spot Rates

Commodity	Location	Price	% Chg
29 mm Cotton	राजकोट	25,481.10	-0.43
29 mm Cotton	कादी	25,385.25	-0.08

Open Interest Snapshot

Commodity	Expiry	% Change	% Oi Change	Oi Status
COTTONCANDY	31-Mar-25	-0.71	0.00	Long Liquidation

Technical Chart



BUY COTTONCANDY MAR @ 52800 SL 52500 TGT 53300-53500. MCX

Trading Levels							
Commodity	Expiry	Close	R2	R 1	PP	S1	S2
COTTONCANDY	31-Mar-25	53130.00	54380.00	53760.00	52580.00	51960.00	50780.00

Disclaimer: https://tinyurl.com/KediaDisclaimer



Spot Rates

Commodity	Location	Price	% Chg	
Cotton Seed Oilcake	आकोला	2,697.55	0.19	
Cotton Seed Oilcake	कादी	2,675.70	0.21	

Open Interest Snapshot

Commodity	Expiry	% Change	% Oi Change	Oi Status
COCUDAKL	20-Mar-25	0.15	-2.07	Short Covering
COCUDAKL	17-Apr-25	0.11	7.91	Fresh Buying



BUY COCUDAKL MAR @ 2620 SL 2580 TGT 2660-2690. NCDEX

Trading Levels


Commodity	Expiry	Close	R2	R1	PP	S1	S2
COCUDAKL	20-Mar-25	2,644.00	2661.00	2641.00	2641.00	2632.00	2621.00
COCUDAKL	17-Apr-25	2,673.00	2690.00	2671.00	2671.00	2663.00	2652.00

Disclaimer: https://tinyurl.com/KediaDisclaimer



in @kediaadvisory







Spot Rates

Commodity	Location	Price	% Chg	
Kapas	राजकोट	1,403.95	-0.35	
Kapas	कादी	1,414.15	0.14	

Open Interest Snapshot

Commodity	Expiry	% Change	% Oi Change	Oi Status
KAPAS	30-Apr-25	-0.45	-1.09	Long Liquidation



BUY KAPAS APR @ 1450 SL 1440 TGT 1465-1475. NCDEX

Trading Levels

Commodity	Expiry	Close	R2	R1	PP	S1	S2
KAPAS	30-Apr-25	1,453.50	1460.00	1457.00	1454.00	1451.00	1448.00

Disclaimer: https://tinyurl.com/KediaDisclaimer



m in @kediaadvisory





Cotton Wasoil 3 Mar 2025

KEDIA ADVISORY

Spot Rates

Commodity	Location	Price	% Chg	
Cotton Wash Oil - Kadi	कादी	1,298.75	0.05	

Open Interest Snapshot

Commodity	Expiry	% Change	% Oi Change	Oi Status
COTWASOIL	20-Mar-25	0.19	0.00	Short Covering



SELL COTWASOIL MAR @ 1305 SL 1315 TGT 1295-1285. NCDEX


Indding Levela									
Commodity	Expiry	Close	R2	R1	PP	S1	S2		
COTWASOIL	20-Mar-25	1,303.80	435.00	870.00	435.00	870.00	435.00		

Trading Levels

Disclaimer: https://tinyurl.com/KediaDisclaimer



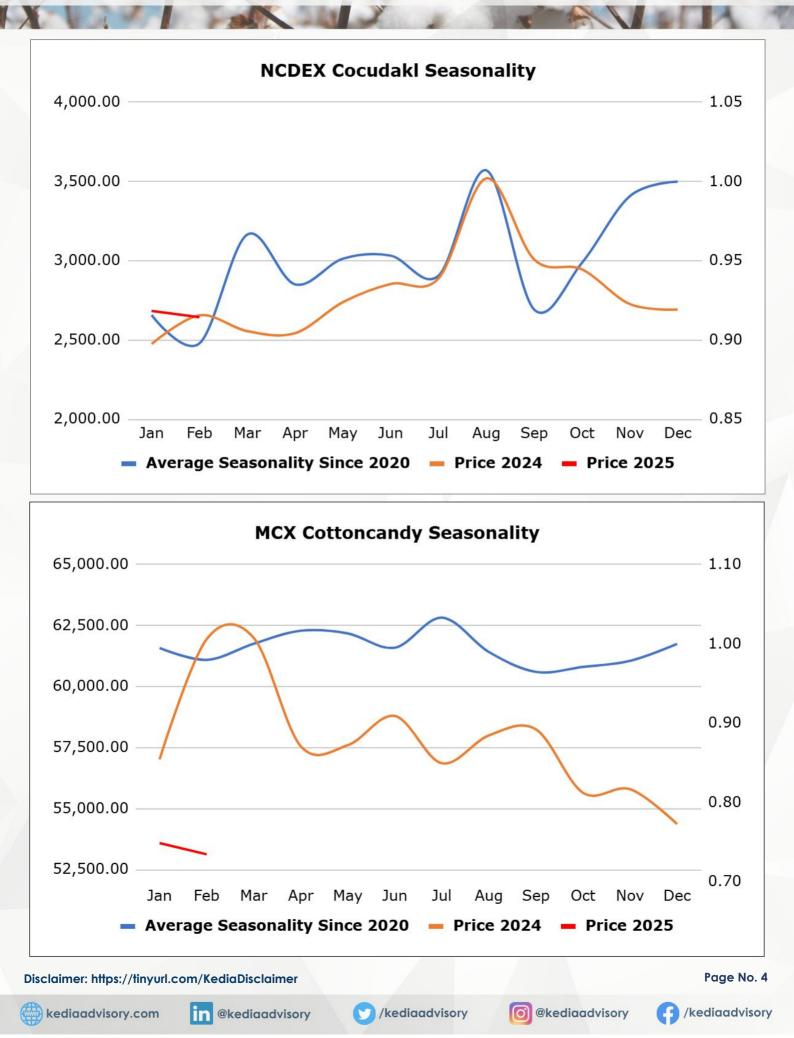
in @kediaadvisory





Seasonality 3 Mar 2025

KEDIA ADVISORY





DISCLAIMER

This Report is prepared and distributed by Kedia Stocks & Commodities Research Pvt Ltd. Our SEBI REGISTRATION NUMBER - INH000006156. for information purposes only. The recommendations, if any, made herein are expressions of views and/or opinions and should not be deemed or construed to be neither advice for the purpose of purchase or sale through KSCRPL nor any solicitation or offering of any investment /trading opportunity. These information/opinions/ views are not meant to serve as a professional investment guide for the readers. No action is solicited based upon the information provided herein. Recipients of this Report should rely on information/data arising out of their own investigations. Readers are advised to seek independent professional advice and arrive at an informed trading/investment decision before executing any trades or making any investments. This Report has been prepared on the basis of publicly available information, internally developed data and other sources believed by KSCRPL to be reliable. KSCRPL or its directors, employees, affiliates or representatives do not assume any responsibility for or warrant the accuracy, completeness, adequacy and reliability of such information/opinions/ views. While due care has been taken to ensure that the disclosures and opinions given are fair and reasonable, none of the directors, employees, affiliates or representatives of KSCRPL shall be liable for any direct, indirect, special, incidental, consequential, punitive or exemplary damages, including lost profits arising in any way whatsoever from the information/opinions/views contained in this Report. The possession, circulation and/or distribution of this Report may be restricted or regulated in certain jurisdictions by appropriate laws. No action has been or will be taken by KSCRPL in any jurisdiction (other than India), where any action for such purpose (s) is required. Accordingly, this Report shall not be possessed, circulated and/ or distributed in any such country or jurisdiction unless such action is in compliance with all applicable laws and regulations of such country or jurisdiction. KSCRPL requires such a recipient to inform himself about and to observe any restrictions at his own expense, without any liability to KSCRPL. Any dispute arising out of this Report shall be subject to the exclusive jurisdiction of the Courts in India.

KEDIA ADVISORY

KEDIA STOCKS & COMMODITIES RESEARCH PVT LTD

Mumbai, India SEBI REGISTRATION NUMBER - INH000006156 For more details, please contact: +91 93234 06035 / 96195 51022 Email: info@kediaadvisory.com

Regd.Off.: 1, 2, 3 & 4, 1st Floor, Tulip Bldg, Flower Valley Complex, Khadakpada Circle, Kalyan-(W), Mumbai-421301